

## Technical Information, basic

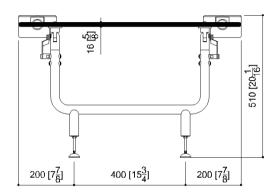


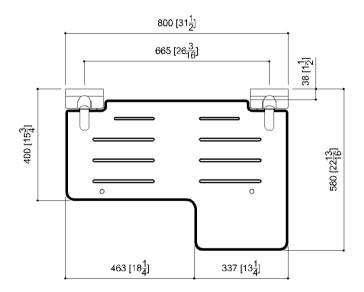
**G55JDS33** Code

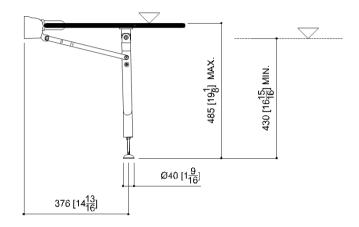
Range Standard

Net Weight (lbs.) 36.38

L-shaped double folding shower seat, made of HPL, fitted with leg for ground support. The leg is made of stainless steel. The wall anchor is secured by two stainless steel plates protected by a polyamide cover.







US