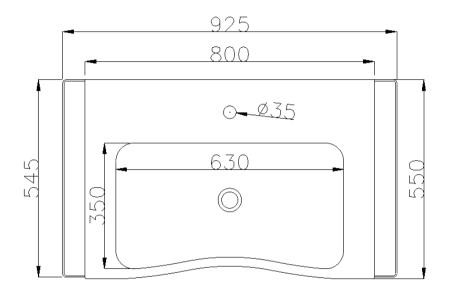


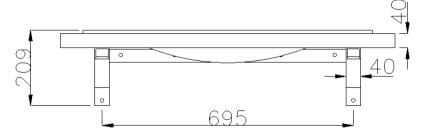
Technical Information, basic

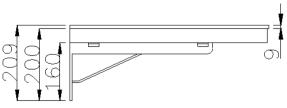


Code	B46CNM05
Range	Family
Weight (kg.)	17,50

Designer basin with integral hand pull, manufactured from acrylic stone with a slightly deep basin bowl and incorporating a slight curve ant the front. This basin is multifunctional and suitable for all the family. Another stylish version of the basin which is slightly larger but has as stainless steel surround







EN